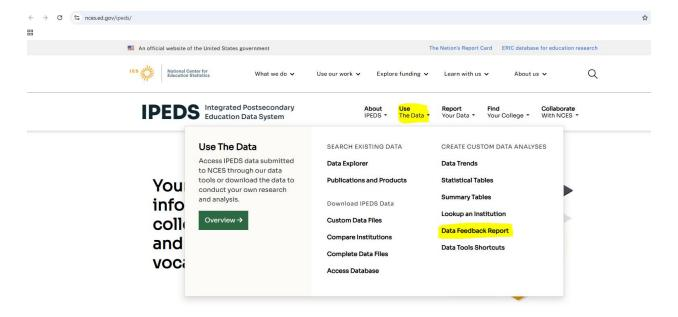
## How to Access VMI's IPEDS Data Feedback Report:

#### 1. Go to the IPEDS Website:

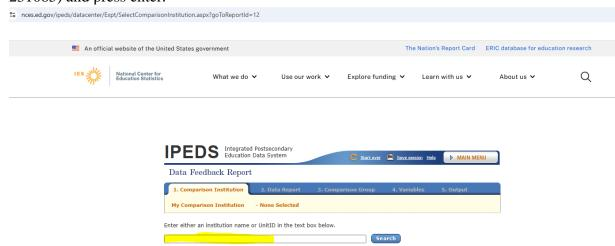
Open your browser and go to https://nces.ed.gov/ipeds/.

click on "Use The Data" and "Data Feedback Report".

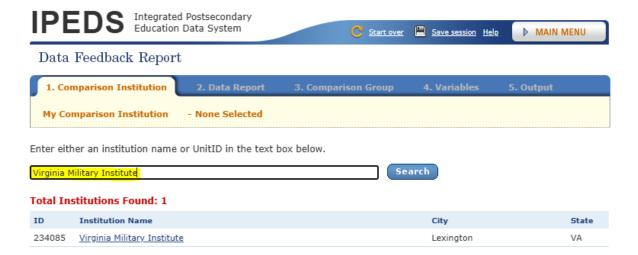


#### 2. Search for VMI:

o In the "Search" box, type "Virginia Military Institute" or use its Unit ID (e.g., 231085) and press enter.

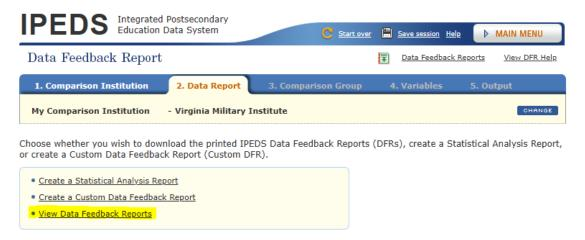


Select Virginia Military Institute from the search results.



## 3. Access the Data Feedback Report:

Once on VMI's page, look for the "Data Feedback Report" option.



Select the report for the desired year.



## **Comparison Institution: Virginia Military Institute**

You may download the printed IPEDS Data Feedback Reports (DFRs) that were provided to institutions. Several years of reports are available for the comparison institution.

2024 Data Feedback Report: HTML PDF		
- Previous Data Feedback Reports		
2023 <u>HTML</u>   <u>PDF</u>	2022 <u>HTML</u>   <u>PDF</u>	2021 <u>HTML</u>   <u>PDF</u>
2020 <u>HTML</u>   <u>PDF</u>	2019 <u>HTML</u>   <u>PDF</u>	2018 PDF (232 KB)
<b>2017</b> PDF (248 KB)	<b>2016 PDF</b> (234 KB)	2015 PDF (241 KB)
<b>2014</b> PDF (234 KB)	2013 PDF (236 KB)	2012 PDF (239 KB)
<b>2011</b> PDF (246 KB)	2010 PDF (243 KB)	2009 PDF (317 KB)
2008 PDF (289 KB)	2007 PDF (397 KB)	2006 PDF (400 KB)
2005 PDF (409 KB)		

### **Comparison Group**

Once you define a comparison group, you may download printed IPEDS DFR in PDF format for each of the institutions in the comparison group.

# 4. Download or View the Report:

O You can view the report online or download it in PDF format for further review.